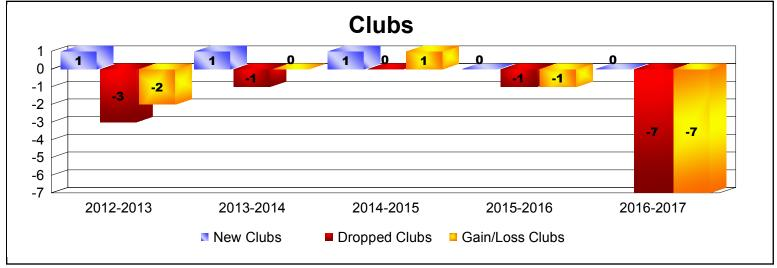
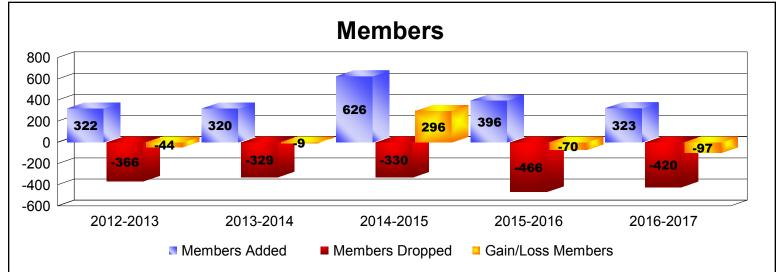
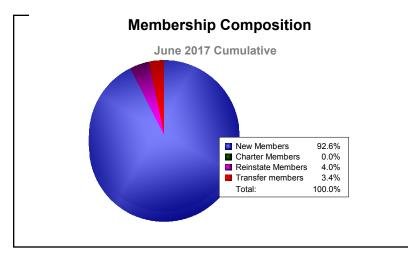
District 335 C

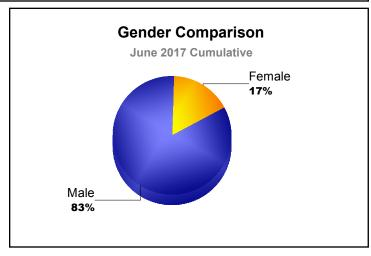
As of June 2017 Cumulative

Year	New Clubs	Dropped Clubs	Gain/ Loss Clubs	New Members	Charter Members	Reinstate Members	Transfer Members	Total Member Added	Total Members Dropped	Gain/ Loss Members
2012-2013	1	-3	-2	282	23	7	10	322	-366	-44
2013-2014	1	-1	0	283	32	3	2	320	-329	-9
2014-2015	1	0	1	590	28	0	8	626	-330	296
2015-2016	0	-1	-1	372	1	7	16	396	-466	-70
2016-2017	0	-7	-7	299	0	13	11	323	-420	-97
Average	1	-2	-2	365	17	6	9	397	-382	15









MBR0065 Page 1 of 1 7/21/2017 12:50:36PM